

# FIT™ SERIES DISPLAY MOUNTS

## Meet the next generation of high value display mounts

All updated Fit wall mounts include these enhanced features:

- Low-profile depth facilitates ADA compliance for typical AV design requirements
- Easy to reach leveling screw for post-installation adjustments 0.75" (19 mm)
- Open wall plate for flexible positioning around power and data wall boxes
- · Enhanced rigid wall plate and additional mounting slots for improved installation experience
- Tool-free GlideLock secures display to wall plate, allows perfect positioning of screen
- · Kickstand and magnetic quick-store release pull cords allow easy access to cable connections
- Theft deterrent security options (not included)
- UL and TUV safety standards compliant

#### Fit™ Fixed Wall Mount

Part #	Description	Max. Mounting Pattern	Typical Screen Sizes	Weight Capacity	Certifica- tions
RMF3	Medium Fit™ Fixed Display Wall Mount	550 x 450mm	32 - 65"	125 lbs (56.7 kg)	UL and TUV
RLF3	Large Fit™ Fixed Display Wall Mount	960 x 450mm	43 - 86"	200 lbs (90.7 kg)	UL and TUV
RXF3	Extra-Large Fit™ Fixed Display Wall Mount	960 x 650mm	49 - 98"	250 lbs (113 kg)	UL and TUV



#### **Fit™ Tilt Wall Mount**

Display can be tilted up to 12° to set the optimal viewing angle

Part #	Description	Max. Mounting Pattern	Typical Screen Sizes	Weight Capacity	Certifica- tions
RMT3	Medium Fit™ Tilt Display Wall Mount	508 x 450mm	32 - 65"	125 lbs (56.7 kg)	UL and TUV
RLT3	Large Fit™ Tilt Display Wall Mount	915 x 450mm	43 - 86"	200 lbs (90.7 kg)	UL and TUV
RXT3	Extra-Large Fit™ Tilt Display Wall Mount	915 x 650mm	49 - 98"	250 lbs (113 kg)	UL and TUV



#### **Fit™ Extending Tilt Wall Mount**

- Minimum 2.67" (68 mm) depth up to 6" (152 mm) when fully extended away from the wall
- 10° forward and back tilt

Part #	Description	Max. Mounting Pattern	Tilt	Maximum Extension	Typical Screen Sizes	Weight Capacity	Certifications
RLXT3	Large Fit™ Extending Tilt Display Wall Mount	100 x 100 - 863 x 450mm	+10°/-10°	6" (152 mm) from wall	43 - 85"	150 lbs (68 kg)	UL and TUV





# FIT™ SERIES DISPLAY MOUNTS

## **High value display mounting solutions**

#### **Fit™ Ceiling Mount**

Chief's Fit™ Flat Panel Single Ceiling Mounts are installer inspired and offer perfect display positioning and flexible adjustments for large flat panel screens.





Ceiling Plate and extension column are required and must be ordered separately.

Part #	Description	Mounting Pattern	Adjustments	Works with Typical Screen Sizes	Weight Capacity	Certifications
RMC1	Medium Fit™ Ceiling Mount	up to 457 x 400mm	Roll, +/- 3°; Tilt, + 5°, - 20°	32 - 55"	125 lbs (56.7 kg)	UL Listed
RLC1	Large Fit™ Ceiling Mount	up to 610 x 400mm	Roll, +/- 3°; Tilt, + 5°, -20°	42 - 75"	125 lbs (56.7 kg)	UL Listed

#### **Speed-Connect Fixed and Adjustable Extension Columns**

Focusing on speed of installation, the CMS Speed-Connect Series of extension columns integrates easy-to-use features aimed at saving installation time and maximizing security.







Part #	Description		
CMS012	Fixed Pipe 12"		
CMS018	Fixed Pipe 18"		
CMS024	Fixed Pipe 24"		
CMS036	Fixed Pipe 36"		
CMS048	Fixed Pipe 48"		
CMS060	Fixed Pipe 60"		
CMS072	Fixed Pipe 72"		

#### **CMA Series Ceiling Plates**

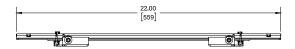
Part #	Description		
CMA105	4" Ceiling Plate with 1-1/2" NPSM		
CMA110	8" Ceiling Plate with 1-1/2" NPSM		
CMA115	6" Ceiling Plate with 1-1/2" NPSM		

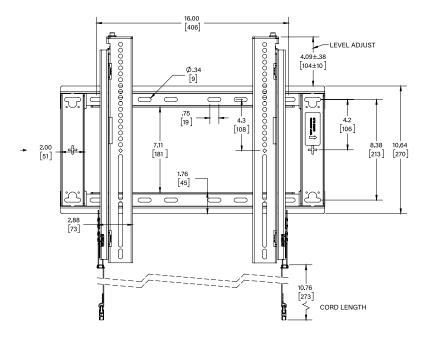




## RMF3

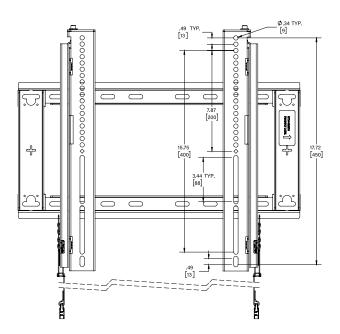
#### MEDIUM FIT™ FIXED WALL MOUNT









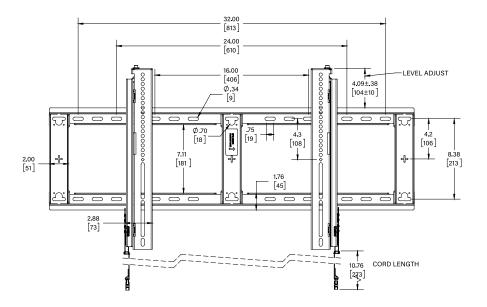




## RLF3

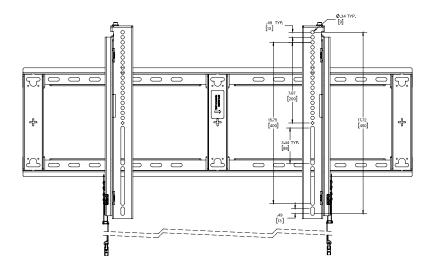
#### LARGE FIT™ FIXED WALL MOUNT







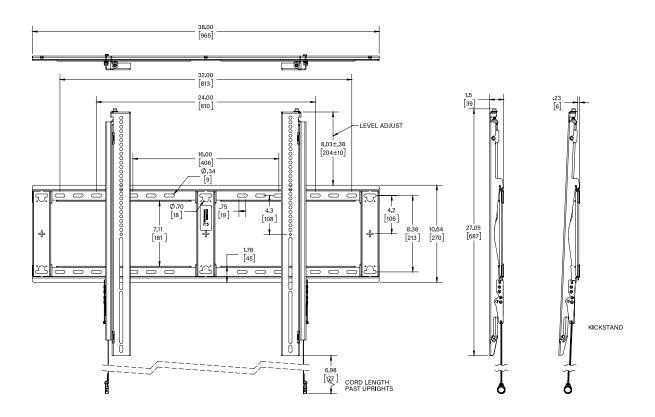


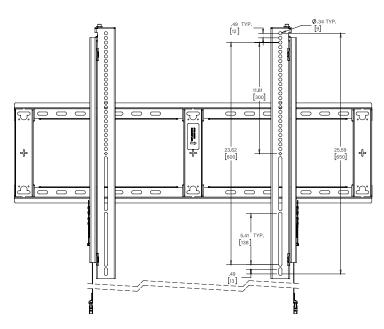




## RXF3

## EXTRA-LARGE FIXED WALL MOUNT

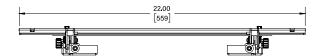


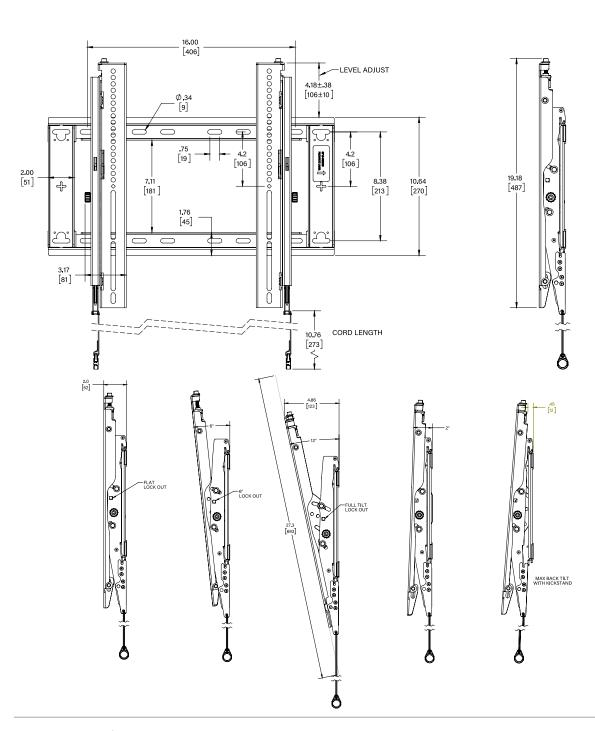




## RMT3

#### MEDIUM FIT™TILT WALL MOUNT

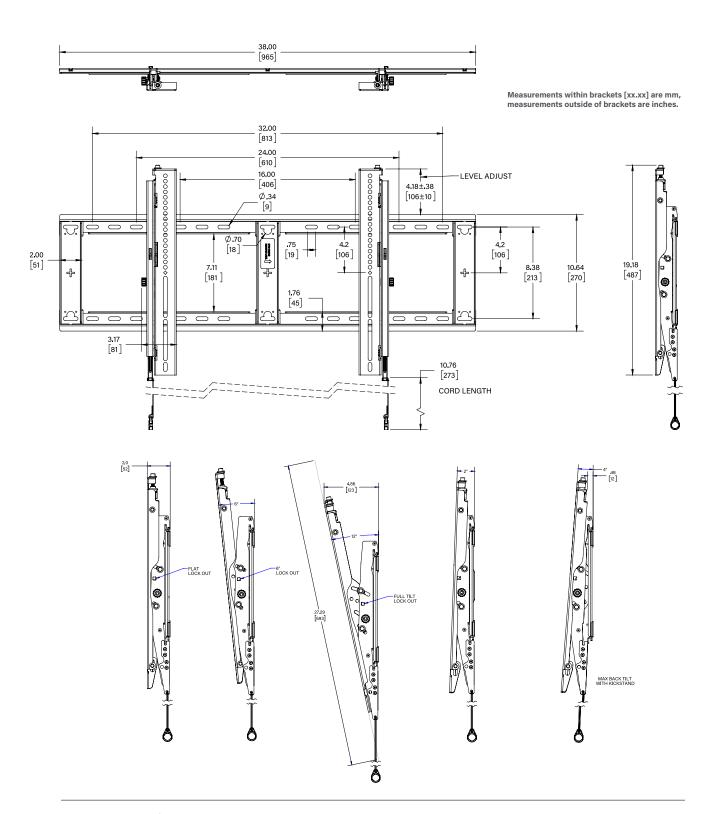






## **RLT3**

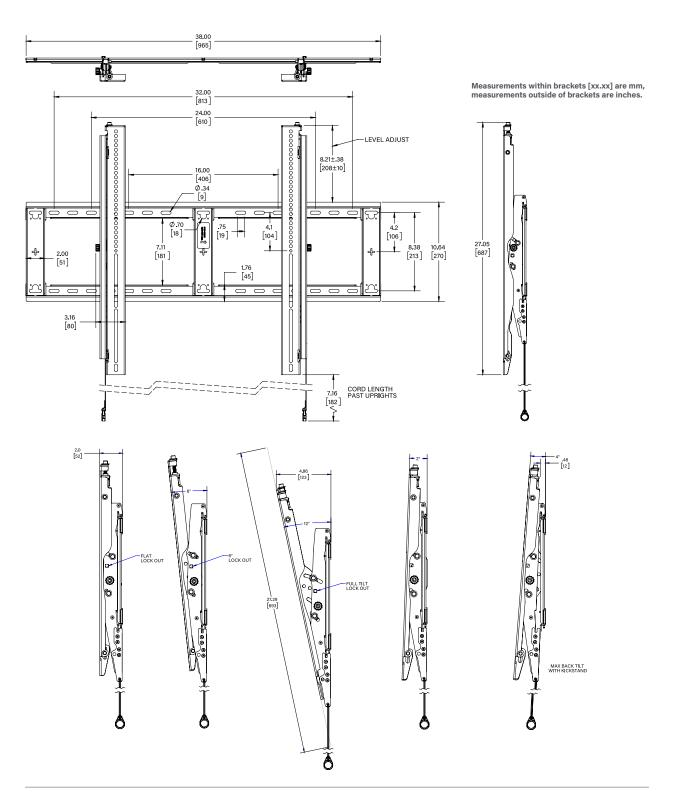
#### LARGE FIT™ TILT WALL MOUNT





## RXT3

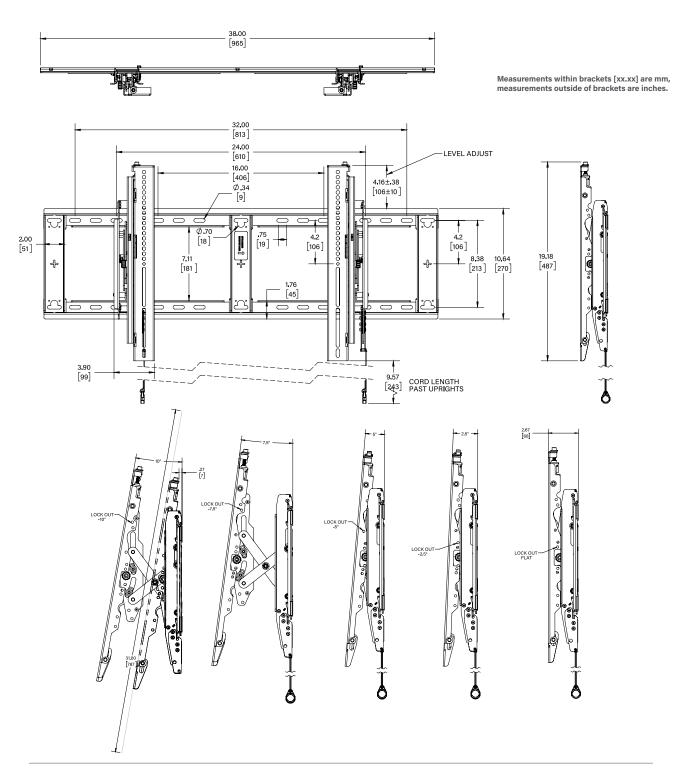
EXTRA-LARGE FIT™TILT WALL MOUNT





## **RLXT3**

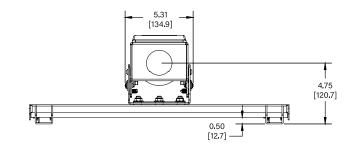
EXTRA-LARGE FIT™TILT WALL MOUNT

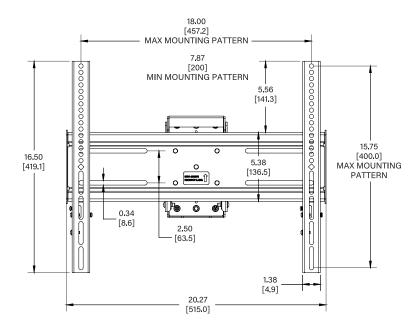


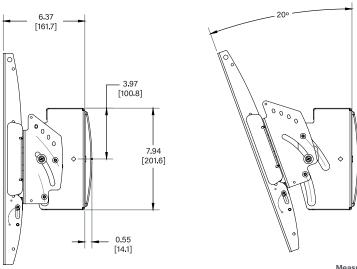


## RMC<sub>1</sub>

#### MEDIUM FIT™ CEILING MOUNT



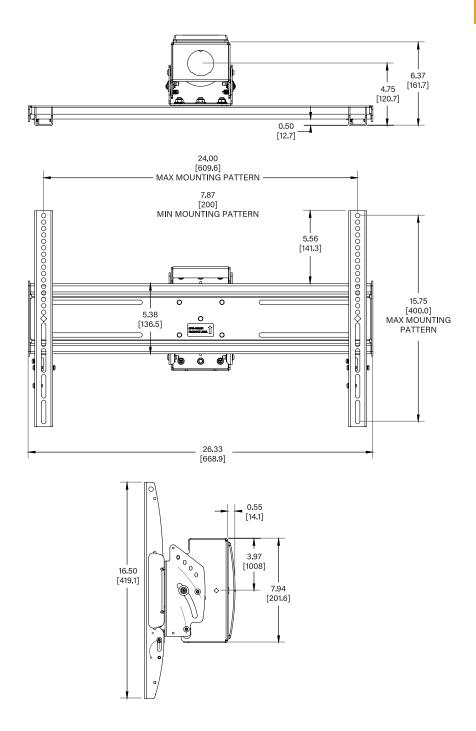






## RLC<sub>1</sub>

#### LARGE FIT™ CEILING MOUNT



## LEGRAND | AV COMMERCIAL BRANDS

C2G | Chief | Da-Lite | Luxul | Middle Atlantic | Vaddio | Wiremold

USA 866.977.3901 av.chief.support@legrand.com CANADA 877.345.4329 av.chief.canada@legrand.com EMEA +31 495 580 840 av.emea.sales@legrand.com APAC +852 2145 4099 av.asia.sales@legrand.com